GOOD-ARK Electronics

# Reverse Voltage 100~1000V Output Current 2.0A

#### **Features**

- Glass passivated Bridge Rectifiers
- Ideal for PCB
- High surge current capability
- Moisture sensitivity: level 1, per J-STD-020
- High temperature soldering guaranteed: 260°C/10 seconds
- Halogen-free according to IEC 61249-2-21 definition



KBF

### **Typical Applications**

• General purpose use in ac-to-dc bridge full wave rectification for TV, Monitor, SMPS, Adapter, Printer, Audio equipment, and Home Applications application

### **Mechanical Data**

- Case: KBF, Molding compound meets UL 94V-0 flammability rating Base P/N with suffix"E" on packing code-halogen free
- Terminals: Matte tin plated leads, solderable per MII-STD-750 Method 2026, J-STD-002 and JESD22-B102, meets JESD 201 class 1A whisker test

Maximum Ratings (TA = 25 °C unless otherwise noted)									
Parameter		Symbol	KBF201	KBF202	KBF204	KBF206	KBF208	KBF210	Unit
Maximum repetitive peak reverse voltage		$V_{RRM}$	100	200	400	600	800	1000	V
Maximum RMS voltage		$V_{RMS}$	70	140	280	420	560	700	V
Maximum DC blocking voltage		$V_{DC}$	100	200	400	600	800	1000	V
Maximum average output rectified current		I <sub>F(AV)</sub>	2.0					Α	
Peak forward surge current 8.3 ms single half sine-wave superimposed on rated load		I <sub>FSM</sub>	60					Α	
Rating for fusing (t≤8.3ms)		l²t	15					$A^2s$	
Operating junction and storage temperature range		T <sub>J</sub> , T <sub>STG</sub>	-55 to 150					°C	
Typical junction capacitance 4	1.0 V, 1 MHz	CJ	C <sub>J</sub> 16.7			pF			

Electrical Characteristics (TA = 25 °C unless otherwise noted)									
Parameter	Test Conditions	Symbol	KBF201	KBF202	KBF204	KBF206	KBF208	KBF210	Unit
Maximum instantaneous forward voltage	I <sub>F</sub> =1.0A		0.95						
	I <sub>F</sub> =2.0A	V <sub>F</sub>	1.1						
Maximum DC reverse current at rated DC blocking voltage	TA=25°C		5.0						
	TA=125°C	l <sub>R</sub>	200						μA
Typical thermal resistance <sup>1)</sup>	juntion to ambien	Røja	28						
	juntion to case	RøJC				8			° C/W

Note:1),The thermal resistance from junction to ambient and case,mounted on glass epoxy FR-4 P.C.B





### **Ratings and Characteristics Curves**

(TA = 25°C unless otherwise noted)

Figure 1. Forward Current Derating Curve

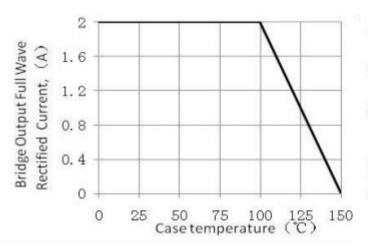


Figure 2.Maximum Non-Repetitive
Peak Forward Surge Current

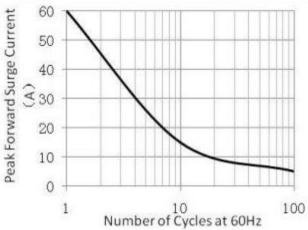
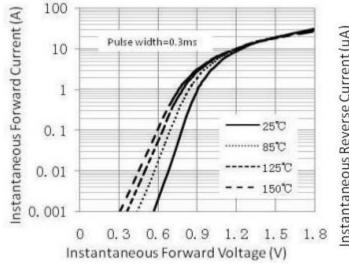
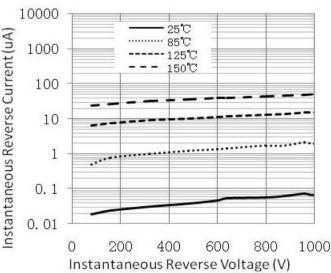


Figure 3. Typical Instantaneous Forward Characteristics

Figure 4. Typical Reverse Characteristics





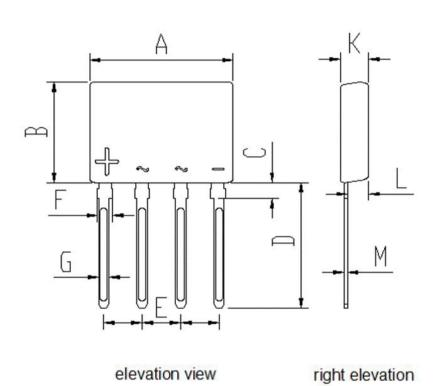


GOOD-ARK Electronics

# **Package Outline Dimensions**

Unit:mm

First angle projection



		_		
	MIN	MAX		
Α	13.95	14.45		
В	10.80	11.20		
C	1.75 Typical			
D	13.50	14.00		
E	3.61	4.01		
F	1.30	1.70		
G	0.70	1.10		
K	2.65	2.95		
L	2.00	2.20		
М	0.26	0.46		

# **Revision History**

Document Version	Date of release	Discription of changes		
Rev.A	2021/3/1	Released Datasheet		
Rev.B	2023/12/8	Modify document format		





GOOD-ARK Electronics

#### **Disclaimers**

These materials are intended as a reference to assist our customers in the selection of the Suzhou Good-Ark product best suited to the customer's application; they do not convey any license under any intellectual property rights, or any other rights, belonging to Suzhou Good-Ark Electronics Co., Ltd.or a third party.

Suzhou Good-Ark Electronics Co., Ltd. assumes no responsibility for any damage, or infringement of any third-party's rights, originating in the use of any product data, diagrams, charts, programs, algorithms, or circuit application examples contained in these materials.

All information contained in these materials, including product data, diagrams, charts, programs and algorithms represents information on products at the time of publication of these materials, and are subject to change by Suzhou Good-Ark Electronics Co., Ltd. without notice due to product improvements or other reasons. It is therefore recommended that customers contact Suzhou Good-Ark Electronics Co., Ltd. or an authorized Suzhou Good-Ark Electronics Co., Ltd. for the latest product information before purchasing a product listed herein. The information described here may contain technical inaccuracies or typographical errors. Suzhou Good-Ark Electronics Co., Ltd. assumes no responsibility for any damage, liability, or other loss rising from these inaccuracies or errors. Please also pay attention to information published by Suzhou Good-Ark Electronics Co., Ltd. by various means, including our website home page.

(http://www.goodark.com)

When using any or all of the information contained in these materials, including product data, diagrams, charts, programs, and algorithms, Please be sure to evaluate all information as a total system before making a final decision on the applicability of the information and products. Suzhou Good-Ark Electronics Co., Ltd. assumes no responsibility for any damage, liability or other loss resulting from the information contained herein.

The prior written approval of Suzhou Good-Ark Electronics Co., Ltd. is necessary to reprint or reproduce in whole or in part these materials.

Please contact Suzhou Good-Ark Electronics Co., Ltd. or an authorized distributor for further details on these materials or the products contained herein.